### dormakaba 🚧



Charon Turnstiles

## Transparent Charon turnstiles

## Stylish Perfectly coordinated Timeless

In prestigious entrance areas, VIP rooms or at access points to the executive suite, the motor-driven Charon turnstiles efficiently control access and aesthetically complement any interior.

#### Design

The transparent glass and complementary high-quality stainless steel give these motor-driven turnstiles their radiant look. The transparent models elegantly blend in with the interior of old and modern buildings alike.

#### Versatility

The space-saving turnstiles look attractive even as multi-passage installations. Glass turnstiles are exclusively designed for the interior. A stainless steel variant without glass elements is also suitable for outdoor installation.

#### Barrier-free access/goods transport

Access can be granted for wheelchair users and goods transport using either a separate swing door or one that is integrated in the turnstile.

#### Minimal power consumption

The quiet low-energy drive consumes very little energy and adapts to the speed of the person entering.



## **Advantages of Charon turnstiles**

The user and operator requirements as well as the architectural environment are crucial for decision making.

- Quiet, low-noise operation
- Low power consumption
- Elegant, transparent design
- Space-saving even as multiple installation
- Comfortable passage thanks to servo positioning drive
- Barrier-free solutions with automatic swing doors in matching design
- Swing doors suitable for installation in emergency and escape routes
- Versatile design of glass wings, guiding elements and bar handles
- Optional adjustment of height up to 1200 mm





Automatic Charon swing doors in matching design offer a fitting solution for disabled access.

# The ideal solution for any access point



Multiple installation in foyer - within eyeshot of reception staff

Access to special areas

Perfectly coordinated: warm wood, glass and stainless steel



Safety solution in front of a lift



#### For stylish access to:

- Office and administrative buildings
- Ministries
- Government buildings
- Banks and
- financial institutions

  Airports
- Swimming pools
- Amusement parks

#### **Charon Turnstiles**







## **Charon Turnstiles**

#### Standard units

Finish

Function

Installation

**Protection classes** 

Special feature

**Electrical equipment** 

Construction Material

Side barrier elements

HTS-M01 swing door

Power supply

Standby power consumption

Rotating unit



#### HTS-E01

AISI 304 stainless steel.

Made of AISI 304 stainless steel tubing Ø 48 mm, mitred.

With tubular column Ø 140 mm made of

AISI 304 stainless steel.

With three U-shaped barrier elements made of AISI 304 stainless steel tubing  $\emptyset$  40 mm.

Locking system, drive and toothed holding brake installed in tubular column.

Stainless steel satin finish

#### Type 2 \*

Passage side can be selected - inwards right or inwards left. Control unit in external switch cabinet

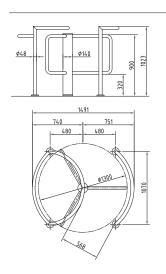
H = 283 / W = 168 / D = 115 (mm).100 - 240 VAC, 50/60 Hz, 253 VA.

In case of power failure both directions free.

#### 15 VA.

Dowelled on finished floor level, FFL.	
Suitable for outdoor installation.	

Housing IP43, components conducting supply voltage IP54.





#### HTS-E03

AISI 304 stainless steel / toughened safety glass, 10 mm.

Made of AISI 304 stainless steel tubing Ø 48 mm, mitred.

With tubular column Ø 140 mm made of AISI 304 stainless steel.

With three tall glass elements and stainless steel bar handles.

Locking system, drive and toothed holding brake installed in tubular column.

#### Stainless steel satin finish.

Type 2 \*

Passage side can be selected - inwards right or inwards left.

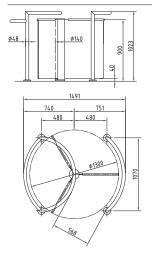
Control unit in external switch cabinet H = 283 / W = 168 / D = 115 (mm). 100 - 240 VAC, 50/60 Hz, 253 VA.

In case of power failure both directions free.

#### 15 VA

Dowelled on finished floor level, FFL. Not suitable for outdoor installation. Housing IP43, components conducting

supply voltage IP54.



Type 2

\*\*\*\*

Power-assisted motion; servo positioning drive/electrically controlled in 2 directions

All dimensions in mm



#### HTS-M01

AISI 304 stainless steel / toughened safety glass, 10 mm.

Made of AISI 304 tubular stainless steel, Ø 48 mm, mitred, with 8 mm tempered safety glass. 180° rotating unit; tubular column made of AISI 304 stainless steel, Ø 140 mm.

With two tall glass elements and stainless steel bar handles.

Locking system, drive and toothed holding brake installed in tubular column.

Tubular column made of Ø 140 mm stainless steel with 10 mm TSG glass element and bar handle.

Stainless steel satin finish. Type 2 \*

Two control units in external switch cabinet H = 283 / W = 168 / D = 115 (mm). 100 - 240 VAC, 50/60 Hz, 253 VA (2X).

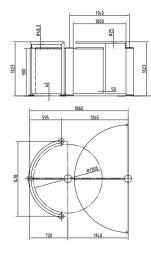
In case of power failure both directions free.

15 VA.

Dowelled on finished floor level, FFL

Not suitable for outdoor installation.

Housing IP43, components conducting supply voltage IP54.





#### HTS-L01

AISI 304 stainless steel.

90°, with tubular column, Ø 89 mm made of AISI 304 stainless steel.

Straight crossbars, 3 each made of AISI 304 stainless steel, Ø 40 mm.

Barrier element made of AISI 304 stainless steel plate with post to prevent unauthorised entry into the intermediate sector.

Electric locking and drive integrated into the upper housing.

Stainless steel satin finish.

Type 2 \*

Control unit integrated into the housing.

100 - 240 VAC, 50/60 Hz, 253 VA. Behaviour in the event of a power failure can be determined, standard setting: freely rotatable.

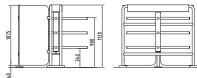
15 VA.

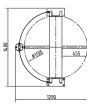
Dowelled on finished floor level, FFL

Suitable for outdoor installation.

Housing IP43, components conducting supply voltage IP54.

Ideal for swimming pools and leisure centres.







#### HTS-LO2

AISI 304 stainless steel / toughened safety glass, 10 mm.

Two pieces, 90°, with tubular column, Ø 89 mm made of AISI 304 stainless steel. Straight crossbars, 3 each made of AISI 304 stainless steel, Ø 40 mm.

Electric locking and drive integrated
into the upper housings.
Stainless steel satin finish

Type 2 \*

Control unit integrated into the housing.

100 - 240 VAC, 50/60 Hz, 253 VA.

Behaviour in the event of a power failure can be determined, standard setting: freely rotatable.

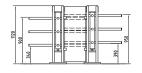
30 VA

Dowelled on finished floor level, FFL

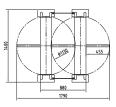
Suitable for outdoor installation.

Housing IP43, components conducting supply voltage IP54.

Ideal for swimming pools and leisure centres.









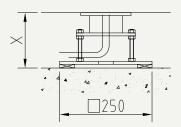
## Options (depending on unit type)

Construction	HTS-E01	HTS-E03	HTS-M01	HTS-L01	HTS-L02
Barrier elements with glass panel.	•	•			
Three bevelled barrier elements.		•			
Three half-height barrier elements.		•			
Raising of barrier and personal guiding elements to 1380 mm.				•	•
Electrical equipment					
Installation preparation with adapter or mounting plate.	•	•	•	•	•
Consoles with adapter made of plastic or aluminium (also available in stainless steel for an additional charge).	•	٠	٠	•	•
Coins and coin validator.				•	•
Push button in stainless steel tube console for manual single release.	•	•	•	•	•
Operating panels and frames or surface mount housing.	•	•	•	•	•
Additional circuit boards for expanding existing inputs and outputs.	•	•	•	•	•
Star hub (connection of max. four OPLs possible).	•	•	•		
Installation					
With adjustable mounting plates X = 80 – 180 mm for sub floor level.	•	•	•		
With cast-in clamping elements.	•	•	•		

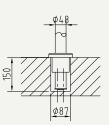
## Installation variants

**Guiding element** 

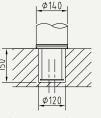




mounting plate



clamping element



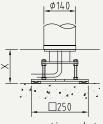
clamping element







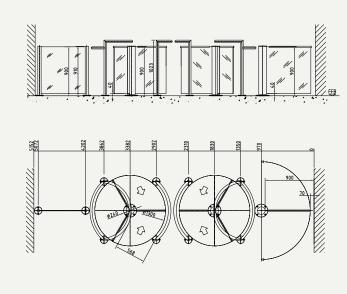
dowelled



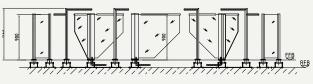
mounting plate

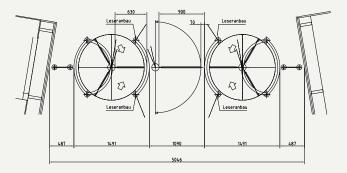
## Installation diagrams

HTS-E03 examples

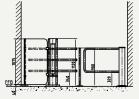


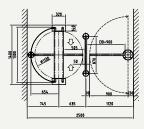
HTS-E03 example with option "three bevelled barrier elements" option





HTS-L01 example with swing door







Door Hardware



Electronic Access & Data



Entrance Systems



Systems



dormakaba International Holding AG Hofwisenstrasse 24

CH-8153 Rümlang T +41 44 818 90 11 info@dormakaba.com www.dormakaba.com



Mechanical Key Systems